

International Journal of Advanced Research in Computer and Communication Engineering Vol. 5. Issue 5. May 2016

Smart Power Management System using Wireless Sensor Network

Ms. Rubana P. Shaikh¹, Dr. R. R. Dube²

PG Student, Dept of Electronics Engineering, Walchand Institute of Technology, Solapur, Maharashtra, India¹

Associate Professor, Dept of Electronics & Telecommunication Engineering, Walchand Institute of Technology,

Maharashtra, Solapur, India²

Abstract: Intelligent Power Management is the combination of smart sensors and actuators. Proposed system is to design and develop a real time system which will intelligently monitor and control for home appliances. Proposed system monitors the electrical parameters such as voltage, current and subsequently calculates the power consumption of the home appliances that are need to be monitored. The innovation of this system is controlling mechanism implementation. Also the proposed system is a user authentication, economical and easily operable. Due to these intelligent characteristics it become an electricity expense reducer and people friendly. Smart power conservation is a method of controlling home appliances automatically for the convenience of users. Controlling of electrical devices in the home that can be programmed using a main controller or even via cell phone from anywhere in the world.

Keywords: Energy management, home automation, intelligent control system, wireless sensor network, android App.

I. INTRODUCTION

New technologies include cutting-edge advancements in New technologies include cutting-edge advancements in information technology, sensors, metering, transmission, information technology, sensors, metering, transmission, distribution and electricity storage technology, as well as distribution, and electricity storage technology, as well as providing new information and flexibility to both consumers and providers of electricity.

A smart environment is a physical world that is interconnected through a continuous network abundantly and invisibly with sensors, actuators and computational units, embedded seamlessly in the everyday objects of our lives. A smart home is a residence in which computing and information technology apply to expect and respond to the cost, flexible in operation and thus can save electricity occupants' needs and can be used to enhance the everyday life at home. Potential applications for smart homes can be found in these categories: welfare, entertainment, Regular household appliances are monitored and environment, safety, communication, and appliances.

There is a need to design and develop a real-time system which will monitor and control household appliances. Wireless sensor networks (WSNs) have become increasingly important because of their ability to monitor and manage situational information for various intelligent services. Due to those advantages, WSNs has been applied in many fields, such as the home automation, military, industry, environmental monitoring, and healthcare. The WSNs are increasingly being used in the home for energy controlling services. Regular household appliances are monitored and controlled by WSNs installed in the home [5]. The WSNs are increasingly being used in the home for energy controlling services. Regular household appliances are monitored and controlled by WSNs installed in the New technologies include cutting-edge home. advancements in information technology, sensors, metering, transmission, distribution and electricity storage technology, as well as providing new information and central hub collects information from the power channels flexibility to both consumers and providers of electricity

providing new information and flexibility to both consumers and providers of electricity. The system monitors electrical parameters of household appliances such as voltage, current and subsequently calculates the power consumed. The novelty of this system is the implementation of the controlling mechanism of appliances. The developed system will prove to be lowexpense of the consumers. The WSNs are increasingly being used in the home for energy controlling services. controlled by WSNs installed in the home. The measurement of electrical parameters of home appliances is done by interfacing with fabricated sensing modules. The paper focuses on human-friendly technical solutions for monitoring and easy control of household appliances. The inhabitant's comfort will be increased and better assistance can be provided.

II. LITERATURE REVIEW

Han et al. [2] proposed a Home Energy Management System (HEMS) using the ZigBee technology to reduce the standby power. The suggested system consists of an automatic standby power cutoff outlet, a ZigBee hub and a server.

The power outlet with a ZigBee module cuts off the ac power when the energy consumption of the device connected to the power outlet is below a fixed value. The and controls these power channels through the ZigBee



International Journal of Advanced Research in Computer and Communication Engineering Vol. 5, Issue 5, May 2016

module. The central hub sends the present state information to a server and then a user can monitor or control the present energy usage using the HEMS user interface. This facility may create some uneasiness for the users. For example, if the users may want low intensity of light, for some situation but the system will cut the power off leading to darkness.

Gill et al. [3] projected a ZigBee-based home automation system. This system consists of a home network unit and a gateway. The core part of the development is the interoperability of different networks in the home environment. Less importance is given to the home automation.

Song et al. [4] suggested a home monitoring system using hybrid sensor networks. The basic concept of this paper is a roaming sensor that moves the appropriate location and participates in the network when the network is disconnected.

Suh and Ko [5] proposed an intelligent home control system based on a wireless sensor/actuator network with a link quality indicator based routing protocol to enhance network reliability.

Nguyen et al. [6] have proposed a sensing system for home-based rehabilitation based on optical linear encoder (OLE); however, it is limited to motion capture and armfunction evaluation for home based monitoring.

S. Akbar Badusha, A. Mohamed Sarjun, Z. Ihsanullah [8], Zigbee which send the unit consumed by the load to the admin section and it also displays the cost of the unit and previous month unit. If any load which consumes more energy it can be controlled through zigbee and tampering can be detected by interfacing vibration sensor to the home section.

III. SYSTEM DESCRIPTION

The system has been designed for measurement of electrical parameters of household appliances. Important functions to the system are the ease of modeling, setup, and use. From the consumer point of view, electrical power consumption of various appliances in a house along with supply voltage and current is the key parameter. Fig. 1 shows the functional description of the developed • HC-05 Embedded Bluetooth Serial Communication system to monitor electrical parameters and control Module appliances based on the consumer requirements. The HC-05 embedded Bluetooth serial communication module Proposed system aims to design a system that can monitor (can be short for module) has two work modes: orderelectrical parameters of household appliances such as response work mode and automatic connection work voltage, current and subsequently calculates the power consumed. This system checks the status of appliances in the absence of person at home and gives a feedback to the the module is at the automatic connection work mode, it particular user. This system will also give an option to will follow the default way set lastly to transmit the data operate the appliance in economic mode. In economic automatically. When the module is at the order-response mode bill amount will be set first and accordingly the work mode, user can send the AT command to the module system based on the amount sets threshold which to set the control parameters and sent control order. The eventually controls the appliance to get the desired power work mode of module can be switched by controlling the consumption.

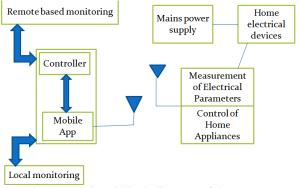


Fig.1. Functional block diagram of the system.

IV. HARDWARE DESCRIPTION

Arduino

Arduino is an open-source computer hardware and software company, project and user community that designs and manufactures microcontroller-based kits for building digital devices and interactive objects that can sense and control the physical world.

Circuit diagram of Arduino barebone

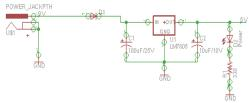


Fig.2. Circuit diagram of power supply

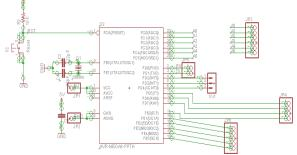


Fig.3. Circuit diagram of Arduino Barebone

mode. And there are three work roles (Master, Slave and Loopback) at the automatic connection work mode. When module PIN (PIO11) input level.



International Journal of Advanced Research in Computer and Communication Engineering Vol. 5, Issue 5, May 2016

Serial module PINs:

1. PIO8 connects with LED. When the module is power App Inventor, Google drew upon significant prior research on, LED will flicker. And the flicker style will indicate in educational computing, as well as work done within which work mode is in using since different mode has Google on online development environments. different flicker time interval.

2. PIO9 connects with LED. It indicates whether the connection is built or not. When the Bluetooth serial is paired, the LED will be turned on. It means the connection is built successfully.

3. PIO11 is the work mode switch. When this PIN port is input high level, the work mode will become orderresponse work mode. While this PIN port is input low level or suspended in air, the work mode will become automatic connection work mode.

4. The module can be reset if it is re-powered since there is a reset circuit at the module

• Estimating Energy Consumption

Use this formula to estimate an appliance's energy: (Wattage \times Hours Used per Day \div 1000 = Daily Kilowatthour (kWh) consumption

(1 kilowatt (kW) = 1,000 Watts)

Multiply this by the number of days the appliance is used during the year for the annual consumption. Calculate the annual cost to run an appliance by multiplying the kWh per year by the local utility's rate per kWh consumed.

750-1100 watts
800-1400 watts
65-133 watts
350-500 watts
100-1800 watts
65-175 watts
900-1200 watts
1200-1875 watts
50 watts
150 watts

TABLE.1.Wattage of Devices

• MIT App Inventor

App Inventor for Android is an open-source web application originally provided by Google, and now maintained by the Massachusetts Institute of Technology (MIT).It allows newcomers to computer programming to create software applications for the Android operating system (OS). It uses a graphical interface, very similar to Scratch and the Star Logo TNG user interface, which allows users to drag-and-drop visual objects to create an

application that can run on Android devices. In creating

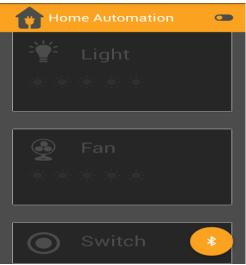
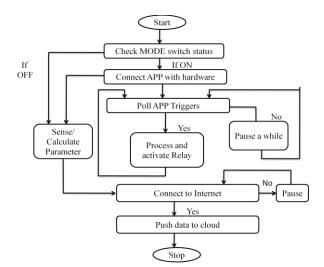


Fig.4. Home page of Android App



Fig.5. Device connection window

V. SYSTEM FLOWCHART





International Journal of Advanced Research in Computer and Communication Engineering Vol. 5, Issue 5, May 2016

V. CONCLUSION

An intelligent power monitoring and control system will be design and develop towards the implementation of smart building. The proposed system will monitor and control the electrical appliance usages at home. The realtime monitoring of the electrical appliances can be viewed through website. The sensor networks will be programmed with various user interfaces suitable for users of varying ability and for expert users such that the system can be maintained and interacted easily.

ACKNOWLEDGMENT

I am extremely thankful to our Guide who have helped me in understanding the concept and inspired me by encouraging in everything I did. This helped me to publish this paper successfully.

REFERENCES

- Nagender Kumar Suryadevara," WSN- Based Smart Sensors and Actuator for Power Management in Intelligent Buildings" IEEE/Asme Transactions On Mechatronics, Vol. 20, No. 2, April 2015.
- [2] J. Han, C. S. Choi, and I. Lee, "More efficient home energy management system based on zigbee pp. 85–89, Feb. 2011.
- [3] K. Gill, S. H. Yang, F. Yao, and X. Lu, "A zigbee-based home automation system," IEEE Trans. Consumer Electron., vol. 55, no. 2, pp. 422–430, May 2009.
- [4] M. S. Pan, L. W. Yeh, Y. A. Chen, Y. H. Lin, and Y. C. Tseng, "A WSN based intelligent light control system considering user activities and profiles," IEEE Sensors J., vol. 8, no. 10, pp.1710– 1721, Oct. 2008.
- [5] G. Song, Z. Wei, W. Zhang, and A. Song, "A hybrid sensor network system for home monitoring applications," IEEE Trans. Consumer Electron., vol. 53, no. 4, pp. 1434–1439, Nov. 2007.
- [6] C. Suh and Y. B. Ko, "Design and implementation of intelligent home control systems based on active sensor networks," IEEE Trans. Consumer Electron., vol. 54, no. 3, pp. 1177–1184, Aug. 2008.
- [7] K. D. Nguyen, I. M. Chen, Z. Luo, S. H. Yeo, and H. B. L. Duh, "A wearable sensing system for tracking and monitoring of functional arm movement," IEEE /ASME Trans. Mechatronics, vol. 16, no. 2, pp. 213–220, Apr. 2011
- [8] S. Akbar Badusha, A. Mohamed Sarjun, Z. Ihsanullah, Intelligent Electric Power Management Using Wireless Sensor Network With Advanced Metering Infrastructure, international journal of engineering research and general science volume 3, issue 2, marchapril, 2015 issn 2091-2730
- [9] Arvind R, Muthuraman Ramaswamy, Power Management In Intelligent Buildings Using Wsn, International Journal Of Modern Trends In Engg. and Science Issn2438-3121 Volume 2 Issue 01 2015
- [10] Jerome Christhudass M.E., Assistant Professor-ECE/FOE T. Karthik, PG Scholar, Department of ECE, Karpagam Academy of Higher Education, Coimbatore, Smart Power Management Intelligent Building Using Wsn, International Journal On Engineering Technology and Sciences – IJETS[™] ISSN(P): 2349-3968, ISSN (O): 2349-3976 Volume II, Issue X, October – 2015

BIOGRAPHIES



Rubana P. Shaikh has received B.E. degree from the Electronics and Telecommunication Engineering Department, Solapur University. She is currently pursuing M. E. from the Electronics Engineering Department,

Solapur University. Her main area of interest is Embedded system.



Dr. R. R. Dube has received Ph.D. in Electronics from Solapur University, Solapur in 2015. Currently he is working as Head and Professor in Department of Electronics and Telecommunication at Walchand College of Engineering, Solapur.